### Platea Pro

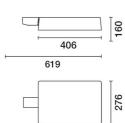
Design Jean-Michel iGuzzini Wilmotte

Last information update: June 2025

## Product configuration: P886

P886: Pole-mounted system - Large body optical assembly - Neutral White - ST1 street optic.





#### Product code

P886: Pole-mounted system - Large body optical assembly - Neutral White - ST1 street optic.

#### Technical description

Outdoor luminaire with direct light street optic, designed to use LED lamps. The optical assembly is made of EN1706AC 46100LF aluminium alloy and subjected to a multi-step, pre-treatment process, in which the main phases are degreasing, fluorozirconation (a protective surface film) and sealing (with a nano-structured silane layer). The painting stage consists of a primer and an acrylic painting cured at 150°C, with a high level of weather and UV ray resistance. With a 5 mm thick tempered sodium-calcium glass cover. When pole-mounted the product can be adjusted by +15°/-5° and +5°/-15 when side-mounted. High visual comfort. Polymer optic lenses offering high yield and even light distribution. Complete with circuit fitted with Neutral White monochrome power LEDs. Extractable control gear connected with quick-coupling connectors. 220-240V ac 50/60Hz DALI electronic ballast. The optical assembly is fixed to the ceiling or pole-top attachment by two fixing screws. The light flow emitted in the upper hemisphere of the system in the horizontal position is null (in conformity with the strictest standards for the prevention of light pollution). All external screws are made of stainless steel.

### Installation

The floodlight can be installed on the pole-top with a die-cast aluminium single/double attachment for  $\emptyset$ 60/76/102/120mm poles or a triple attachment for  $\emptyset$ 102/120 mm poles. Side die-cast aluminium attachment for tapered poles with diameters between  $\emptyset$  46 and  $\emptyset$ 76.

| Colour  | Weight (Kg) |
|---|-------------|
| White (01)   Black (04)   Grey (15)   Rust Brown (F5) | 8.3         |

### Mounting

wall arm|pole arm|pole-top side entry|pole-top

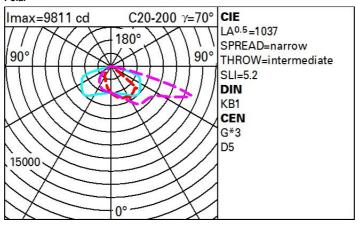
# Wiring

The product is connected by inserting the mains cables in a push in terminal board. Resistance to mains voltage spikes of up to 10KV. Product perfect watertightness at the power cable entry point is guaranteed by a nickel-plated brass M24x1.5 cable clamp, suitable for cables with a max external 16mm ø (1,5-2.5mm² cross section).

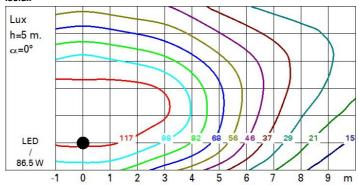


| Technical data                                     |                                | ·                                |   |
|--|--------------------------------|----------------------------------|---|
| Im system:   | 11890                          | Life Time LED 2:                 | 100,000h - L90 - B10 (Ta 40°C)              |
| W system:  | 86.5                           | Lamp code:                       | LED   |
| Im source:   | -                              | Number of lamps for optical      | 1   |
| W source:  | -                              | assembly:                        |   |
| Luminous efficiency (lm/W,                         | 137.5                          | ZVEI Code:                       | LED   |
| real value):                                       |                                | Number of optical                | 1   |
| Im in emergency mode:                              | -                              | assemblies:                      |   |
| Total light flux at or above an angle of 90° [Lm]: | 0                              | Intervallo temperatura ambiente: | from -40°C to 50°C.                         |
| Light Output Ratio (L.O.R.)                        | 100                            | Power factor:                    | See installation instructions               |
| [%]:   | Inrush current:                | Inrush current:                  | 70 A / - μs                                 |
| CRI (minimum):                                     | 70                             | Maximum number of                |   |
| Colour temperature [K]:                            | 4000                           | luminaires of this type per      | B10A: 6 luminaires<br>B16A: 11 luminaires   |
| MacAdam Step:                                      | 5                              | miniature circuit breaker:       |   |
| Life Time LED 1:                                   | 100,000h - L90 - B10 (Ta 25°C) |                                  | C10A: 11 luminaires<br>C16A: 18 luminaires  |
|  |                                | Minimum dimming %:               | 10  |
|  |                                | Overvoltage protection:          | 10kV Common mode & 6kV<br>Differential mode |
|  |                                | Control:                         | DALI-2                                      |
|  |                                |                                  |   |

### Polar



## Isolux



# Utilisation factors

