Design iGuzzini

iGuzzini

Last information update: November 2024

Product configuration: QY05.12+QX49.01

QY05.12: LED module - L 1192 - 78° - up (40%) and down (60%) emission - low output - warm white - integrated DALI dimmable

control gear - Aluminium

QX49.01: IN60 MMO - Up and Down Module - Minimal - L= 1192 - 3000K - CRI 80 - White



Product code

QY05.12: LED module - L 1192 - 78° - up (40%) and down (60%) emission - low output - warm white - integrated DALI dimmable control gear - Aluminium

Technical description

LED module set up for housing in IN60 MMO up (40%) and down (60%) emission system profiles. The raster is made of metallised thermoplastic. The luminaire generates a down emission with controlled luminance L ≤ 3000 cd/m2 − α > 65°, for use in environments with video monitors in compliance with EN 12464-1. The version is Low Output. Supplied with DALI dimmable electronic control gear. Warm white LED (3000K), CRI80.

Installation

Module insertion on compartments with a mechanical easy-push system (steel snap-on springs).

Weight (Kg) Colour Aluminium (12) 0.93

Wiring

Quick coupling input terminal block connection. LED module complete with integrated DALI control gear. The electrical cables used are made of a "halogen free" material.

Complies with EN60598-1 and pertinent regulations



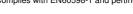














Product code

QX49.01: IN60 MMO - Up and Down Module - Minimal - L= 1192 - 3000K - CRI 80 - White

Technical description

The L profile=1192 mm is made of extruded aluminium. This is the Minimal version for up (3000K and CRI80) and down emission. The product can be used for pendant applications; in both a stand alone version and when the product is used in continuous lines.

Installation

Installation can be pendant-mounted using suitable accessories to be ordered separately. The modules are completed with end caps and rasters with LEDs to be ordered separately.

Colour Weight (Kg) White (01)

Mounting

NOM:

ceiling recessed|wall surface|ceiling pendant





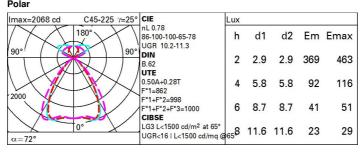




Complies with EN60598-1 and pertinent regulations

Technical data			
lm system:	4407	CRI (minimum):	80
W system:	27	Colour temperature [K]:	3000
Im source:	5650	MacAdam Step:	3
W source:	27	Lamp code:	LED
Luminous efficiency (lm/W, real value):	163.2	Number of lamps for optical assembly:	1
Im in emergency mode:	-	ZVEI Code:	LED
Total light flux at or above an angle of 90° [Lm]:	1562	Number of optical assemblies:	1
Light Output Ratio (L.O.R.) [%]:	78	Control:	DALI-2

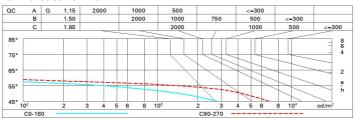
Polar



Utilisation factors

R	77	75	73	71	55	53	33	00	DRR
K0.8	54	49	45	42	45	42	40	34	68
1.0	58	53	50	47	49	47	43	37	74
1.5	64	60	57	54	55	53	49	42	83
2.0	67	64	61	59	58	56	52	44	88
2.5	69	66	64	62	60	59	54	46	92
3.0	70	68	66	65	62	61	55	47	94
4.0	71	70	68	67	63	62	57	48	96
5.0	72	71	70	69	64	63	58	49	97

Luminance curve limit



UGR diagram

THITE	ct.:										
ceil/cav walls work pl. Room dim		0.70	0.70	0.50	0.50	0.30	0.70	0.70	0.50	0.50	0.30
		0.50	0.30	0.50 0.20	0.30	0.30 0.20	0.50 0.20	0.30	0.50	0.30	0.30
		x	У	crosswise					endwise		
2H	2H	11.1	11.6	11.9	12.4	13.2	12.2	12.7	12.9	13.4	14.3
	ЗН	10.9	11.4	11.7	12.1	13.0	12.0	12.5	12.8	13.2	14.
	4H	10.8	11.2	11.6	12.0	12.9	11.9	12.3	12.7	13.1	14.0
	бН	10.7	11.0	11.5	11.8	12.8	11.8	12.1	12.6	12.9	13.9
	нв	10.6	11.0	11.4	11.8	12.8	11.7	12.1	12.5	12.9	13.9
	12H	10.5	10.9	11.4	11.7	12.7	11.6	12.0	12.5	12.8	13.8
4H	2H	10.8	11.2	11.6	12.0	12.9	11.9	12.3	12.7	13.1	14.0
	ЗН	10.6	10.9	11.4	11.7	12.7	11.6	12.0	12.5	12.8	13.
	4H	10.4	10.7	11.3	11.6	12.6	11.5	11.8	12.4	12.7	13.7
	бН	10.3	10.6	11.2	11.4	12.5	11.4	11.6	12.3	12.5	13.6
	HS	10.2	10.5	11.1	11.4	12.4	11.3	11.6	12.2	12.4	13.5
	12H	10.2	10.4	11.1	1.1 11.3 12.4 11.2 11.5 12	12.1	12.3	13.			
нв		11.4	12.4	11.3	11.6	12.2	12.4	13.5			
	6H	10.1	10.3	11.0	11.2	12.3	11.2	11.4	12.1	12.3	13.
	HS	10.0	10.2	10.9	11.1	12.2	11.1	11.3	12.0	12.2	13.3
	12H	10.0	10.1	10.9	11.0	12.2	11.0	11.2	12.0	12.1	13.2
12H	4H	10.2	10.4	11.1	11.3	12.4	11.2	11.5	12.1	12.3	13.
	бН	10.0	10.2	10.9	11.1	12.2	11.1	11.3	12.0	12.2	13.3
	H8	10.0	10.1	10.9	11.0	12.2	11.0	11.2	12.0	12.1	13.2
Varia	tions wi	th the ob	serverp	noition	at spacin	ıg:					
5 =	1.0H	3.9 / -11.5					3.1 / -9.1				
	1.5H 2.0H	5.5 / -26.8					5.4 / -27.3				